

# K-2 Progress Monitoring Statewide Assessments Accommodations Guide

2024-2025

Updated January 31, 2025

# **Table of Contents**

Introduction: The Florida Statewide Assessments	1
Introduction	1
About This Guide	1
General Information About Accommodations	2
Students with Disabilities	3
Accommodations Available in the Renaissance Platform	4
Accommodations for Students with Disabilities	4
Unique Accommodations	11
Accommodations for English Language Learners (ELLs) and Recently Exited ELLs	12
Oral Presentation Accommodations	13
Student Eligibility for Paper-Based Accommodations	14
School Assessment Coordinator Responsibilities and Instructions	16
Ensure Implementation of Accommodations	16
Receive and Maintain Test Materials	17
Security Numbers	17
Additional Materials	17
Mark Computer-Based Accommodations	18
Practice Test Items for Star Tests.	19
Test Administrator Responsibilities and Instructions	20
Ensure Implementation of Accommodations	20
Receive Materials	20
Assemble Computer-Based Test Materials	21
Assemble Regular Print Materials	21
Assemble Braille Materials	21
Assemble Large Print Materials	23
Assemble One-Item-Per-Page Materials	24
Instructions for Oral Presentation Accommodations	26
Star Reading Examples.	27
Star Math Guidance	29
Standard, Extended, and Unlimited Time Settings	30

Star Math Audio Support	31
Test Administrator Guidelines for Paper-Based Star Math Audio Support	35
Appendix A. FAST K-2 Alternatives for Students	36
FAST K-2 Alternatives for Students Who Are Deaf or Hard of Hearing	36
FAST K-2 Alternatives for Students with a Visual Impairment	38
Appendix B. Change Log	40

# Introduction: The Florida Statewide Assessments

## **Introduction**

The Bureau of K–12 Student Assessment is responsible for all aspects of Florida's K–12 statewide student assessment programs, including developing, administering, scoring, and reporting the results for assessments aligned to Florida's Benchmarks for Excellent Student Thinking (B.E.S.T.) Standards, as well as assisting with the administration and reporting of several other K–12 student assessment programs. Services are provided both by Florida Department of Education (FDOE) staff and through various contracts with assessment vendors. The primary goal of these assessments is to provide information about student learning in Florida, as required by Florida law (see Section 1008.22, Florida Statutes). For more information about the statewide assessment program, see the department's webpage at http://www.fldoe.org/accountability/assessments/.

For information regarding Renaissance Star Assessments (VPK–2), please visit <a href="https://flfast.org/assessments-k2.html">https://flfast.org/assessments-k2.html</a>.

## **About This Guide**

The purpose of this guide is to provide information and resources for the administration of statewide Florida Assessment of Student Thinking (FAST) Grades K–2 Star progress monitoring (PM) assessments to students with allowable accommodations. Test administrators and school assessment coordinators should use the information in this guide as a supplement to the <u>FAST K–2 Renaissance Star Assessments Administration Manual</u>, but not as a replacement for the manual or training, as not all administration information is included in this document.

# **General Information About Accommodations**

Accommodations may be provided to students with disabilities with current Individual Education Plans (IEPs) or Section 504 Plans. The student's plan should identify the needed assistive technology and instructional materials along with the necessary documentation related to accommodations to ensure the student receives access to grade-level content, instruction, and full participation in state and district assessments. Care must be taken to provide students with the appropriate accommodations as indicated in their respective individualized education programs. The test administrator and the school assessment coordinator are responsible for ensuring that arrangements for accommodations have been made prior to the test administration dates.

Determination of appropriate accommodations in assessment situations for students with disabilities is based on the individual needs of each student. Decisions on accommodations are made by the IEP or Section 504 team and recorded on the IEP or Section 504 Plan. Students with disabilities should be oriented to any test situation through test-taking instruction designed to familiarize them with the testing format and procedures. This orientation should take place near the time of testing. Guidelines recommended for making accommodation decisions include the following:

- 1. Accommodations should facilitate an accurate demonstration of what the student knows or can do.
- 2. Accommodations should not provide the student with an unfair advantage or interfere with the validity of a test; accommodations must not change the underlying skills that are being measured by the test.
- 3. Accommodations must be the same or nearly the same as those needed and used by the student in completing classroom instruction and assessment activities.
- **4.** Accommodations must be necessary for enabling the student to demonstrate knowledge, ability, skill, or mastery.

Students with disabilities who are not currently enrolled in public schools or receiving services through public school programs and require accommodations in order to participate in a test administration may have access to accommodations if the following information is provided:

- Evidence that the student has been found eligible as a student with a disability as defined by s. 1003.01(3)(a), F.S., or Rule 6A-19.001(6), F.A.C., and
- Documentation that the requested accommodations are regularly used for instruction.

For further information, please contact the Bureau of Exceptional Education and Student Services at 850-245-0475 or visit https://www.fldoe.org/academics/exceptional-student-edu/.

Schools must maintain records of accommodations provided and accommodations used during testing.

## **Students with Disabilities**

Students with disabilities participate in the statewide assessment program by taking one of the statewide assessments with or without accommodations, or an alternate assessment.

All determinations regarding participation in the statewide assessment program must be documented in the student's IEP or Section 504 Plan.

Per s. 1008.212, F.S., a student with a disability who the IEP team determines is prevented by a circumstance or condition from physically demonstrating the mastery of skills that have been acquired and are measured by the statewide standardized assessment, a statewide standardized EOC assessment, or an alternate assessment shall be granted an extraordinary exemption from the administration of the assessment. A learning, emotional, behavioral, or significant cognitive disability, or the receipt of services through the homebound or hospitalized program in accordance with Rule 6A-6.03020, Florida Administrative Code (F.A.C.), is not, in and of itself, an adequate criterion for the granting of an extraordinary exemption.

A written request for an extraordinary exemption must be submitted to the district school superintendent by the student's IEP team **no later than 60 calendar days before the first day of the administration window of the assessment** for which the request is made. The Commissioner of Education shall determine whether the extraordinary exemption is granted or denied.

In addition to the extraordinary exemption option, a child with a medical complexity may be exempt from participating in statewide standardized assessments pursuant to the provisions of s. 1008.22(11), F.S.

# Accommodations Available in the Renaissance Platform

The Renaissance platform provides the following accommodations that can be set for students individually. These features are to be limited to students who have these tools listed on an IEP or Section 504 Plan, with exceptions noted below the table.

Accommodations	Star Reading	Star Math	Star Early Literacy
Highlighter	✓	✓	
Line reader	✓	✓	
Response masking	✓	✓	
Audio support		✓*	
Calculator		<b>√</b> **	
Color contrast	✓	✓	
Font size/zoom	✓	✓	
JAWS screen reader & braille support		✓	
Extended time***	✓	✓	✓
Unlimited time***	<b>✓</b>	✓	

<sup>\*</sup>The Star Math Audio preference is enabled for all students for Star Math; however, for students with other accommodations enabled in the Renaissance platform, Audio support must be turned on in the Accommodations Toolbar. For more details on audio support, see page 29.

# **Accommodations for Students with Disabilities**

Accommodations must be provided as indicated on student IEPs or Section 504 Plans. Applicable accommodations are to be offered for all FAST assessment progress monitoring windows: PM1, PM2, and PM3. Listed below and on the following pages are allowable accommodations for the 2024–2025 K–2 FAST progress monitoring assessments. Not all allowable accommodations are listed. District assessment coordinators may contact the Bureau of K–12 Student Assessment to discuss questions regarding allowable accommodations.

#### A. Flexible Presentation

• For computer-based test administrations, paper-based test materials may be requested for a student with an IEP or Section 504 Plan that clearly indicates the reason that the computer-based test is not currently accessible or appropriate. Note: Paper-based accommodations are not available for Star Early Literacy. For additional details regarding required documentation for paper-based accommodations, see the "Student Eligibility for Paper-Based Accommodations" section on pages 13–14.

<sup>\*\*</sup>A calculator is included in the platform for all students if the student proceeds in the Star Math test to an item that requires its use. See page 9 for more details about the calculator accommodation option in the Accommodations Toolbar for students with an IEP or Section 504 Plan.

<sup>\*\*\*</sup>The Extended Question Time Limit Preference may be enabled for K–2 students with an IEP or Section 504 plan that calls for extended time. Unlimited time should only be assigned to students with an IEP or Section 504 Plan whose accommodations cannot be met through the Extended Time setting, or for ELL students. See page 28 for more information about the Unlimited Time accommodation.

- A regular print paper version of Star Reading or Star Math may be requested for a student. Student eligibility for regular print test materials must be submitted to FDOE.
- A large print paper version of Star Reading or Star Math may be requested for a student. The minimum font size for large print test materials is 18 points. Student eligibility for large print test materials must be submitted to FDOE.
- A one-item-per-page paper version of Star Reading or Star Math may be requested for a student who requires one test item on a page, fewer test items on a page, increased space between test items, the ability to take pages out of the test document, or true black-and-white print. Student eligibility information for one-item-per-page test materials must be submitted to FDOE.
- A contracted or uncontracted braille version of Star Reading or Star Math may
  be requested for a student who uses braille materials. For STAR Math, braille
  materials are available in UEB Math/Science and Nemeth transcriptions.
  Student eligibility for braille test materials must be submitted to FDOE. In
  braille versions, test items may be altered in format or deleted as authorized
  by FDOE.
- Oral presentation may be provided for directions, items, and answer choices. Passages in Star Early Literacy and Star Reading tests may not be read aloud to students, with the exception of students who have been approved for a unique accommodation (see page 10; for Star Reading only, not applicable for Star Early Literacy). Passages in Math may be read aloud. Items and answer choices may not be reworded, summarized, or simplified. When reading answer choices, the test administrator or proctor must be very careful not to use inflection that might lead a student to the correct/incorrect responses. Directions, items, and answer choices may be repeated as many times as a student requests.
- For students who have oral presentation of directions only, directions are the scripts and any instructions included in the practice items.
- For Star Math, the Audio On Preference and the Audio On in the Accommodations Toolbar will read the same allowable portions of the math items (see more information beginning on page 29). Students taking Star Math who need everything read aloud to them (e.g., all items and answer choices) will need to have a human reader administer this accommodation or have screen reader enabled in the Accommodations Toolbar and have JAWS software installed on the student's computer. For students who have any other accommodation turned on in the Renaissance platform, Audio On will need to be set for the students in the Accommodations Toolbar.
- Dual monitors may be set up for an American Sign Language (ASL) or human reader accommodation, where the student will work on one monitor and have the ASL translator or human reader work from the other.

- Signed presentation may be provided for directions, items, and answer choices. Passages in Star Reading tests may not be signed to students. Passages in Math may be signed. The test administrator or proctor may sign directions, items, and answer choices using the same method of sign language that the student regularly uses in the classroom but must be careful not to use signs that might lead the student to a correct response. In such cases, fingerspelling may be used as an alternative.
- Directions, items, and answer choices may be signed as many times as a student requests.
- For oral or signed presentation, the test administrator or proctor may sign or read aloud allowable portions of the tests to the student in the manner that is regularly used in the classroom. Examples of allowable oral/signed presentation include, but are not limited to, reading/signing all allowable portions without request by a student and reading/signing only when a student requests.
  - Oral and signed presentation are not appropriate for Star Early Literacy and students who require this accommodation should plan to use an alternative progress monitoring assessment. See Appendix A. FAST K-2 Alternatives for additional guidance on alternative assessments for deaf or hard of hearing (DHH) students.
- For students with oral or signed presentation, Unlimited Time for Star Reading or Star Math may also be assigned to the student to ensure that the test does not move on to a new item while he or she is still listening to the human reader.
- Test directions may be repeated, clarified, or summarized as many times as a student requests.
- A student may be provided with a copy of directions from the test administration script that is read by the test administrator.
- A student may be allowed to demonstrate that he or she understands the directions (e.g., repeating, paraphrasing).
- A student may read aloud directions, passages, items, and answer choices to himself/herself. This would require use of a device such as a WhisperPhone®, or would require that the student be tested in a separate setting so that other students are not disturbed.
- Verbal encouragement (e.g., "keep working," "make sure to answer every question") may be used; however, it may not be used to assist a student in producing or correcting responses. Phrases that are determined to provide assistance to a student to produce or correct responses will result in test invalidation.
- Students may use magnification devices (e.g., CCTV/video magnifiers, reading loupes, handheld magnifiers).
  - Devices must be used without accessing the Internet, calculator, or imageupload features (e.g., devices with an exam mode must be used with exam mode activated, or devices with a memory card must have the memory card removed during testing).
  - Speech must be disabled on Star Reading unless the student is approved for the Unique Accommodation that allows passages to be read aloud.

- Magnification devices with image storge or internet access features without an
  exam mode or another option to disable the features require the submission of
  a unique accommodation request. The request must contain a security plan
  that addresses how internet access will be monitored during testing and how
  the school will ensure the removal of stored images after testing concludes.
- In the Renaissance platform, a Font Size/Zoom accommodation is available to allow the student to change the size of text. This feature provides five options: Small (75%), Normal (100%), Large (125%), Extra Large (150%), and Huge (175%). The Normal font size is determined by the default font size set for the student's device within the operating system.
- A student may use a straightedge to maintain or enhance visual attention to test items.
- Students may use a line reader tool to focus on one line at a time. There is a built-in line reader tool in the online platform for Star Reading and Star Math, or students may use a physical line reader. Whether they use the online or physical line reader should be based on the student's needs, his or her IEP, and what he or she uses in the classroom.
- Portions of a test may be masked to direct attention to uncovered item(s).
- Colored transparencies/overlays may be used. There is also a color contrast feature that can be turned on in the Accommodations Toolbar in the Renaissance platform.
- Test documents may be secured to a work area.
- Positioning tools, such as a reading stand, may be used.
- A student may use a highlighter to highlight key words or phrases in directions, passages, items, and answer choices. Highlighter can be enabled in the Accommodations Toolbar in the Renaissance platform.

### **B.** Flexible Responding

- A student may use varied methods to respond to a test, including written, typed, signed, and verbal responses. A test administrator or proctor may record or transcribe student responses to the format required by the test.
  - The student may review each recorded response and direct the test administrator or proctor on editing the response.
- A student may provide responses using a mouse, keyboard, or assistive technology that uses either device.
- A student may use a computer switch or pointing device to provide responses.
- A student may use a communication device to provide responses.

- A test administrator or proctor may check periodically to be sure that a student is
  entering answer choices correctly on a computer-based or paper-based test. The test
  administrator may not check if the answer is correct, but may check that the student is
  properly interacting with the testing format (e.g., bubbling answers on PBT, selecting
  or entering responses on CBT). The test administrator should not monitor every
  student response, but may check occasionally during normal test administration
  monitoring.
- A student may use special paper such as raised-line, shaded-line, color-coded, or blank paper to take notes or respond to items. If used to respond to items, responses must be transcribed from the special paper to the format required by the test.
- A student may use a dry-erase board to do their work as long as the board is cleaned thoroughly prior to and after each session so no marks can be seen. Also, if a student uses the dry-erase board in a way that other students can view what they are writing, the student must be tested individually.

#### C. Flexible Scheduling

- A student may be administered a test session during several brief periods within one school day, allowing frequent breaks. Between sessions and during breaks (e.g., restroom breaks, lunch breaks), students must be closely monitored to ensure that they do not share information about the test.
- When using Accommodation settings in the Renaissance platform, no Stop Test or Pause button will be available on the screen. To pause a test in this case, users will need to press Ctrl + Shift + M (Windows), Command + Shift + M (Mac), or open a new tab and close the tab with the Star assessment (tablet or Chromebook). After entering the monitor password, choose whether to "Save & exit" or "Discard & exit" the test. For more details, see the Renaissance Help article: Pausing, Stopping, and Resuming a Star Math/Star Reading Test with Accommodations Set.
- A student may use a specific time of day for test sessions.
- A student may be provided extended time to complete a test session. Extended time must be provided in accordance with the student's IEP or a Section 504 Plan.

   Extended time is not unlimited time; it should align with the accommodation used regularly in the student's classroom instruction and assessments. The student is not required to use all of the extended time that is allowed and may end the test session prior to the expiration of the extended time. Each test session must be completed within one school day. If students require extended time beyond the timing available through the Extended Question Time Limit Preference (see page 28), the Unlimited Time accommodation may be assigned in the platform. Unlimited time should only be assigned to students with accommodations or ELL students.
- A student with a flexible scheduling accommodation that requires more than one day
  to complete a Star Reading or Star Math assessment may test using paper-based test
  materials (student eligibility for paper-based test materials must be submitted to
  FDOE). The following conditions must be maintained to ensure the validity of the test
  administration across days:
  - The student may not be permitted to change his or her responses to items that were completed on a previous day.

- The test administrator must closely supervise the administration of the test on an individual basis to ensure that responses from the previous day are not changed and that the student does not preview parts of the test to be answered the following day.
- The test administrator must use a paper clip or binder clip to secure the test documents and prevent the student from reviewing his or her answers from the previous day. Staples or tape should not be used. Clips must be removed after testing.
- A student with a flexible scheduling accommodation who requires more than one day to complete a Star Reading, Star Math, or Star Early Literacy assessment may test on the computer over multiple days. The student or test administrator will pause the test and the student may have up to 8 days to return to their test and complete it.

#### **D.** Flexible Setting

- A student may be administered a test in a familiar place with a test proctor present, and/or a familiar person who has been appropriately trained may administer the test.
   Procedures for test security must be followed and precautions taken to ensure that the test remains secure.
- A student may have preferential seating.
- A student may be administered a test individually or in a small group setting. A small group should be of a comparable size to the normal instruction group size indicated on the student's IEP or Section 504 Plan.
- If a student requires use of an accommodation that may disturb or is not allowed for other students in the room (e.g., read aloud), the student should be tested in a separate setting.
- A student may use special lighting.
- A student may use adaptive or special furniture.
- Special acoustics, such as FM systems, Classroom Audio Distribution Systems
  (CADS), Bluetooth devices, and soundfield systems, may be used to connect to
  students' hearing devices to access sound and enhance sound. Special rooms or noisecanceling equipment (e.g., headphones, earplugs, earmuffs) may be used to decrease
  auditory distractions.
- The opportunity for movement may be increased or decreased.
- Stimuli may be reduced (e.g., by limiting the number of items around the student's desk or computer station).
- White noise/sound machines or music that are approved by district/school coordinators may be used to reduce auditory distractions. During testing, machines and music players must be controlled by the test administrator or proctor.

#### E. Assistive Devices and Tools

- A student may use software programs to ensure access to the computer and to approved assistive technology (e.g., switch scanning software, specialized on-screen keyboards, mouse emulators).
- A student may use varied assistive devices to access the computer (e.g., alternative keyboards, trackballs, joysticks, switch scanning systems, touch screens, mouth sticks, head wands, eye-gaze, or head control systems).
- Visual magnification and auditory amplification devices may be used.
- Other assistive technology typically used by the student in classroom instruction may be used, provided that the purpose of the test is not violated. Implementation of assistive devices must ensure that test responses are the independent work of the student.
- A student may have stress-relieving aids, such as a stress ball, during the test administration.
- Students who use sign language as their primary means of communication may use an English/sign or sign/English translation dictionary. The dictionary must be similar to one used in an instructional setting and may not contain definitions of words. The dictionary may contain the sign picture, the word, synonyms, and an index. If an electronic sign language dictionary, glossary, or website uses the Internet, schools must ensure that students have access only to the dictionary, glossary, or website and do not have access to any other sites.
- In Star Math, some algebra and geometry items will have an on-screen calculator available. A student may use a handheld calculator for the items that have the on-screen calculator enabled. For students testing with a handheld calculator accommodation, a regular, large key/large display, or talking four-function calculator may be provided for allowable items.
- In the Renaissance platform, a calculator accommodation is available for assignment
  to students in the Accommodations Toolbar. This accommodation will turn on the
  calculator tool for all items and should be limited to students with a disability that
  significantly limits or prevents them from performing basic mathematical
  calculations.
- Students with a disability that significantly limits or prevents them from performing basic mathematical calculations may use a handheld calculator that includes a regular, large key/large display, or talking four-function calculator, on all items.
- A student with a visual impairment may use an abacus and products such as the Graphic Aid for Mathematics, Math Window®, and the geoboard. These devices are approved substitutes for paper-and-pencil computation.
- A student may use blank mathematics grids/guides to organize mathematical computation.
- Multiplication charts/tables may not be used.
- Devices designed to check grammar or spelling must not be used.

- Students with a visual impairment or dual sensory impairment may use manipulative materials, including but not limited to counters, base-10 blocks, clock faces, or geometric shapes if noted on the student's IEP or when approved by FDOE for use with braille test materials. For braille tests, real coins must be used to represent coins depicted in test items. Schools are responsible for providing real coins for use during assessments. Prior to testing, review the Braille Notes document, included with the braille test materials, for information on which specific coins are needed. Coins may not be used as counting devices.
  - Some math assessments may require braille manipulatives for specific items. These manipulatives will be shipped by the Florida Instructional Materials Center for the Visually Impaired (FIMC-VI) to districts for use by students taking braille versions of these assessments.
- Students who require the use of an electronic device for a purpose specified on his or her plan (e.g., health monitoring application on the student's phone) may have access to the device during testing. A test administrator must be able to monitor the student's use of the device at all times during testing.
  - Students who require the use of Hearing Assistive Technology Systems (e.g., Bluetooth, FM Systems, CADS, soundfield systems) for their hearing aids, cochlear implants, and/or bone-anchored hearing devices may have access to the device and use the Hearing Assistive Technology system during the test. If these devices are used, the district must put a plan in place to ensure test security is not compromised. A test administrator must be able to monitor the student's use of the device at all times.
  - A student with a Bluetooth hearing device may pair the hearing device to the computer or device they are using for testing. To ensure that it can pair correctly, the student should first ensure that they work during the practice items in Star Early Literacy and Star Math.

# **Unique Accommodations**

In accordance with Rule 6A-1.0943, F.A.C., school districts may request unique accommodations for individual students with disabilities. Unique accommodations are specialized accommodations that require alterations to existing test materials, presentation, or administration guidelines. Requests may be submitted for such accommodations that are outside of the scope of currently available test materials and/or established test administration procedures. Paper-based accommodations are not unique accommodations and may be provided to eligible students for Star Reading and Star Math.

Written requests for unique accommodations must be submitted using the *Unique* Accommodations Request Form provided by FDOE. In order to be approved for use during testing, a unique accommodation must be documented on an IEP or Section 504 Plan, must be used regularly by the student in the classroom, and must not negate the validity or threaten the security of the assessment. Requests should be reviewed and approved by district coordinators before submission to FDOE. Each unique accommodation must be approved every calendar year by the Commissioner of Education or a designee prior to its use.

# Accommodations for English Language Learners (ELLs) and Recently Exited ELLs

Districts are required to offer accommodations to students identified as ELLs and any student who has exited from the ESOL program and is in the two-year follow-up period. The following are allowable accommodations for ELLs participating in FAST progress monitoring assessments (PM1, PM2, and PM3).

#### A. Flexible Setting

• ELLs and recently exited ELLs may be offered the opportunity to be tested in a separate room with the English for Speakers of Other Languages (ESOL) or heritage language teacher serving as test administrator. Parents/guardians must be informed of this option for students not of legal age and shall be given the opportunity to select the preferred method of test administration.

#### **B.** Flexible Scheduling

- ELLs and recently exited ELLs may take a test session during several brief periods within one school day; however, each test session must be completed within one school day.
- ELLs and recently exited ELLs may be provided additional time to complete a test session; however, each test session must be completed within one school day. The Unlimited Time accommodation may be set for ELLs to ensure that the item does not time out while they are still working.

### C. Assistance in Heritage Language

- ELLs and recently exited ELLs may be provided limited assistance by an ESOL or heritage language teacher using the student's heritage language for directions, items, and answer choices. Limited assistance means the ESOL or heritage language teacher is providing word-to-word translation. This should not be interpreted as permission to provide oral presentation of items and answer choices in English or in the student's heritage language. Assistance may not be provided for words or phrases in Star Reading passages.
- For students who are ELLs or recently exited ELLs and who also have an IEP or Section 504 Plan that allows oral presentation, the oral presentation must be in English and not in the student's heritage language. These students may still receive limited assistance in their heritage language.
- The ESOL or heritage language teacher or other trained individual familiar with the student may answer questions about the general test directions in the student's heritage language. If the test is administered to a group of students, the teacher may answer questions about directions for the benefit of the group. Questions of clarification from individual students must be answered on an individual basis without disturbing other students.

 The ESOL or heritage language teacher or other trained individual familiar with the student may answer specific questions about a word or phrase in an item or answer choice that is confusing the student because of limited English proficiency but is prohibited from giving assistance that will help the student produce, correct, or edit responses. Assistance may not be provided for words or phrases in Star Reading passages.

#### D. Approved Dictionary and Glossary

• ELLs and recently exited ELLs should have access to an English-to-heritage language translation and/or heritage language-to-English translation dictionary or glossary or both, in print, electronic, or digital format, such as those made available to ELLs and recently exited ELLs in an instructional setting. Glossaries containing content specific word-to-word translations in heritage language can also be provided. The dictionary or glossary must provide word-to-word translations only and may not contain definitions or other information. A dictionary or glossary written exclusively in the heritage language or in English shall not be provided. If the dictionary, glossary, or website uses the Internet, schools must ensure that students have access only to the dictionary, glossary, or website that meets the requirements and does not have access to any other sites. Students in grades K–2 may be provided with a picture translation dictionary or glossary that meets the requirements above.

## **Oral Presentation Accommodations**

The following read-aloud accommodations are available:

- Star Early Literacy—This assessment measures both early literacy and numeracy of beginning readers. All items on the Star Early Literacy assessment are read aloud for all students, but responses are not read aloud because that may clue students to the correct response. Therefore, an oral presentation accommodation that requires all items and responses to be read aloud would not be appropriate for this assessment.
  - Students who cannot access the read aloud feature or whose accommodation is not able to be offered in this assessment should be assessed using an alternative assessment. See Appendix A. FAST K–2 Alternatives for additional guidance on alternative assessments for DHH students.
- Star Reading—Students with an oral presentation accommodation on their IEPs or Section 504 Plans may have the directions, test questions, and answer choices read aloud to them. The Reading passages may **not** be read aloud to students, with the exception of students who have been approved for a unique accommodation (see below). Refer to the *Instructions for Oral Presentation Accommodations* section on pages 25–28 for more details about what content may be read aloud in Star Reading items. Because the platform does not have any read aloud options for Star Reading, this accommodation must be provided by a human reader. Students who require oral presentation for all content automatically (not only requested items) need to be tested separately as the test is adaptive and test administrators will not be able to read aloud the same item to multiple students.

• **Star Math**—All Math directions, passages, test questions, and answer choices may be read aloud to students with this accommodation. All students have audio support enabled for Star Math, but for students who have an oral presentation accommodation that requires all content to be read aloud, screen reader software or a human reader will be required to administer this accommodation. See additional information on pages 30–34.

Any portions of tests that may be read aloud may also be signed for students with this accommodation. When reading answer choices, the test administrator or proctor must be very careful not to use inflection that might lead a student to the correct/incorrect responses.

For a student to qualify for the unique accommodation that allows auditory presentation of Star Reading Passages, the student must be severely visually disabled and without tactile or manual abilities; the student may also qualify if he or she is newly blind and has not yet learned braille or the student's disability severely limits his or her ability to learn braille. These unique accommodations must be submitted every calendar year by the district assessment coordinator to FDOE for approval. The unique accommodation that allows auditory presentation of reading passages for students with a documented deficit in decoding is not allowed for Star Early Literacy or Star Reading.

For Star Math, if the type of oral presentation is not specified on the IEP or Section 504 Plan, the accommodation may be provided by a human reader or via the computer-based accommodation. If specified, the accommodation should be provided as documented. As with all accommodations, the manner in which the accommodation is provided should be consistent with its use in the classroom (ensuring that students have sufficient practice and are familiar with the format).

# **Student Eligibility for Paper-Based Accommodations**

A student with a disability who has an IEP or Section 504 Plan may require paper-based accommodations (regular print, large print, braille, one-item-per-page) on computer-based statewide assessments. Decisions regarding accommodations, including requirements for paper-based accommodations, should be based on a student's needs and should not be made for preferential reasons. The use of computers and mobile devices for instructional engagement and assessment is a fundamental aspect of general education, and the ability to access online environments must be considered. Students with disabilities should be given access to online environments during the educational day, including on assessments, in order to be prepared for college and careers. In addition, students should be given opportunities to practice on computer-based instructional programs and on computer-based test platforms using the available features and accommodations to determine their effectiveness and appropriateness.

For FAST Star Reading and Star Math assessments, the following paper-based accommodations are available: regular print, large print, braille, and one-item-per-page. If Star computer- or paper-based assessments are not appropriate for certain populations, students may test using an alternative progress monitoring assessment selected from the list in Appendix A. Students who are eligible to receive paper-based accommodations must have an IEP or Section 504 Plan that clearly indicates the reason that the computer-based test is not currently accessible or appropriate for the student.

#### Documentation should include:

- Whether or not the student is currently able to use a computer or mobile device to engage in instruction/assessments
- Accommodations/assistive technology the student needs when using a computer or mobile device
- Training and services the student needs to successfully use a computer or mobile device in instruction/assessments
- The type of media/accommodations (e.g., paper, braille) that are necessary if it is determined that the student cannot use a computer or mobile device for the foreseeable future

The following students are also eligible for K–2 paper-based accommodations:

- Students with the exceptionality of Deaf or Hard of Hearing (DHH) on their IEPs or Section 504 Plans
- Students with the exceptionality of Hospital/Homebound (H/H) on their IEPs or Section 504 Plans
- Students who reside in Department of Juvenile Justice facilities

Student responses for FAST K–2 paper-based accommodations must be entered into the Star Record Book in the Renaissance Growth Platform for students to receive a score. Please see the instructions in the <u>K–2 FAST Paper-Based Star Assessments User Guide</u> for information about entering student responses after students complete testing.

# **School Assessment Coordinator Responsibilities and Instructions**

## **Ensure Implementation of Accommodations**

Allowable accommodations for students with disabilities and for ELLs and recently exited ELLs must be provided as indicated on student IEPs, Section 504 Plans, or ELL plans. If an accommodation is not provided as indicated on a student's plan, that student's test may be deactivated. Documentation of accommodations provided to and used by students must be maintained at each school. Additional proctors and/or test locations may be required, depending on the accommodations implemented.

Please ensure the following in preparing for test administrations with accommodations:

- All test administrators must be properly trained in providing the appropriate
  accommodations to students. If no trained personnel are available to provide
  accommodations to students, delay student testing until trained administrators are available.
- Proctors must be made aware of the accommodations being provided in the testing room.
- Test administrators must take care to ensure that students in a testing room are not provided accommodations not listed on their plans. For instance, students who do not have a read-aloud accommodation should not be tested in a room where content is being read aloud to students with this accommodation. Additionally, when possible, students who receive oral presentation by a human reader should be tested one-on-one, so that other students do not overhear questions they may encounter on future administrations.
- For students with flexible scheduling, test administrators must be aware of the exact amount of extended time each student will receive. Extended time must be set in the Renaissance platform prior to the student testing. The amount of extended time that can be set in the platform is per item rather than timing for the test overall (see table on page 28). If a student has an extended time amount on an IEP or Section 504 Plan that cannot be addressed through the Extended Question Time Limit Preference, the Unlimited Time accommodation for Star Reading and Star Math may be set and the amount of additional time the student is supposed to receive should be timed by the TA (see page 28 for more details). Unlimited time for Star Reading and Star Math may also be set for ELL students or students who have oral presentation accommodations that may require waiting for assistance from the student's test administrator. Test administrators must be aware of security procedures during extended breaks (e.g., tests paused, no student access to electronic devices).
- When testing students who are allowed certain accommodations, test administrators may need to modify the administration scripts (e.g., change timing references if students have an extended time accommodation). It is especially important that they review the scripts before testing begins to determine the necessary modifications.
- School or district assessment coordinators must mark applicable accommodations in the Renaissance platform. If a student requires an accommodation in the system, like Unlimited Time or Highlighter, coordinators must also mark an audio option for Star Math to ensure that the audio support is enabled for the student.

 Testing rooms must be monitored during testing to ensure appropriate administration of accommodations.

### **Receive and Maintain Test Materials**

The following test materials may be provided for students participating in Star Reading or Star Math test administrations using paper-based accommodations:

- Regular Print test documents
- Large Print test materials
- Braille test materials
- One-Item-Per-Page test materials

Please see the instructions in the <u>K-2 FAST Paper-Based Star Assessments User Guide</u> for information about returning used and unused secure materials to DRC and your district assessment coordinator.

#### **Security Numbers**

All regular print, large print, braille, and one-item-per-page test materials are secure documents and must be protected from loss, theft, or reproduction in any medium. A unique identification number and barcode are printed on the cover of all secure test materials. Schools must maintain test security by using the security numbers to account for all secure test materials before, during, and after test administration, and until the time they are returned to the district or contractor.

The test administrator should also maintain a record of the security numbers for all test materials assigned to him or her. If a test administrator receives test materials that are not already listed, the security numbers of those materials must be added to this record with the names of the students to whom the test materials are assigned. The security number(s) of the document(s) assigned to and returned by each student should be recorded and verified at the completion of each day of testing.

#### Additional Materials

The following materials must be provided to students, as applicable:

- Headphones/earbuds (all students taking Star Math and Star Early Literacy)
- Scratch paper (Star Math only)
- Handheld four-function calculators for students with an accommodation. See page 9 for more information about the calculator accommodations.
- Approved braille manipulatives from FIMC-VI, as needed for Star Math assessments
- Real coins provided by the school to students taking the braille versions of Star Math

#### ESE/Section 504 Plan and ELL Accommodation Types

If an ELL, recently exited ELL, or a student with an IEP or Section 504 Plan is offered and/or uses any accommodations during the test administration, this information should be recorded by the test administrator.

All students must be provided with the allowable statewide assessment accommodations on their plans.

The accommodations provided to each student and the accommodations used by each student during testing must be recorded by the test administrator.

Documentation must be maintained at schools and may be needed for investigations of test irregularities.

Test administrators may use the following codes to record accommodations.

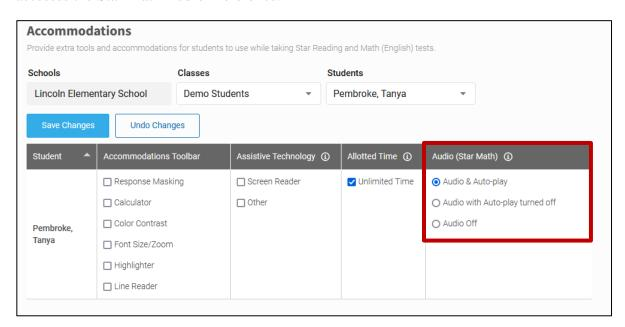
#### For ESE/Section 504 Plan students: For ELL or recently exited ELL students:

- 1-FP = Flexible Presentation
- 1-FR = Flexible Responding
- 1-FSC = Flexible Scheduling
- 1-FSE = Flexible Setting
- 1-AD = Assistive Devices
- 2-FSC = Flexible Scheduling
- 2-FSE = Flexible Setting
- 2-AHL = Assistance in Heritage Language
- 2-ADI = Approved Dictionary

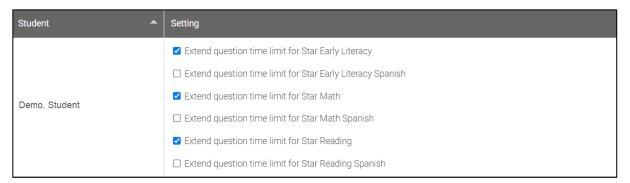
## **Mark Computer-Based Accommodations**

Students who will test with accommodations (e.g., response masking, Unlimited Time) **must** have the correct accommodations selected in the Renaissance platform prior to testing. Step-by-step instructions and additional details about setting accommodations in the platform are available here: https://help2.renaissance.com/prefs/21048#all.

• If students are assigned any accommodations under the Accommodations Preference in the Renaissance platform for Star Math (including Unlimited Time), the school or district must manually enable the Audio – Accommodations option to provide audio support for the student. Selecting an accommodation takes the student to a specialized form that no longer accesses the Star Math Audio Preference.



• For students with extended time on their IEP or Section 504 Plan, selecting the Extended Question Time Limit Preference for a student in the Renaissance platform will ensure the student is assigned the extended amount of time per item (see page 29 for a list of the item time limits). For the Star Reading and Star Math Unlimited Time accommodation, the student may take as long as they need for each individual item, but a TA must keep track of the total amount of time that the student is allowed for the test as a whole. If Unlimited Time is checked in the Accommodations Toolbar, students will have 900 seconds (15 minutes) to answer a question. If there is no activity from the student within this amount of time, the student will be shown a dialog box. The student will have 60 seconds to respond in the dialog box and return to the same test item, resetting the "900 second" clock. If the student does not respond within 60 seconds, the student's current progress on the test will be saved and the test will be ended. Note: the Unlimited Time accommodation is not available on Star Early Literacy.



Note that the procedure for pausing or stopping a test while accommodations are set is
different than tests without accommodations, i.e., there is no Stop Test button on the screen
for tests with accommodations. For more details on how to pause a test with
accommodations, see the Star Help page here: <a href="Pausing">Pausing</a>, <a href="Stopping">Stopping</a>, and <a href="Resuming a Star">Resuming a Star</a>
<a href="Math/Star Reading Test">Math/Star Reading Test</a> with <a href="Accommodations Set">Accommodations Set</a>.

# **Practice Test Items for Star Tests**

Before each K–2 FAST assessment, the student must answer a few simple practice questions prior to starting the test to make sure the student understands how to answer and navigate the test. For Star Early Literacy, students will have practice items prior to testing each time they take the test. The practice session is primarily meant to gauge the student's ability to work with the program's interface and to see if the student understands how to select and enter an answer. These items can aid in determining if Star assessments are appropriate for the student or if the student will need an alternative progress monitoring assessment (See Appendix A). Test administrators may assist students with technology issues on their devices, such as screen navigation with a mouse, but TAs may not provide students with assistance when responding to the practice items.

# Test Administrator Responsibilities and Instructions

Remember, prior to testing you must read, sign, and return a <u>2024–2025 Test Administration and Security Agreement</u> verifying that you have read the appropriate sections of the test administration manuals, are familiar with the test security statute and security policies, and have received adequate training.

Failure to comply with the policies and procedures as indicated in the agreement may result in the deactivation of student tests and/or loss of teaching certification.

# **Ensure Implementation of Accommodations**

Allowable accommodations for students with disabilities and for ELLs and recently exited ELLs must be provided as indicated on student IEPs, Section 504 Plans, or ELL plans. If an accommodation is not provided as indicated on a student's plan, that student's test may be deactivated.

Please ensure the following in preparing for test administrations with accommodations:

- You must be properly trained in providing the appropriate accommodations to students. If no
  trained personnel are available to provide accommodations to students, student testing must
  be delayed until trained administrators are available.
- Proctors must be made aware of the accommodations being provided in the testing room.
- Care must be taken to ensure that students in a testing room are not provided
  accommodations not listed on their plans. For instance, students who do not have a readaloud accommodation should not be tested in a room where content is being read aloud to
  students with this accommodation.
- If you will provide a read-aloud accommodation for a student(s), please reference the *Instructions for Oral Presentation Accommodations* on pages 24–27 for guidance.
- For students with flexible scheduling, you must be aware of the exact amount of extended time each student will receive. In addition, you must be aware of security procedures during extended breaks (e.g., tests paused, no student access to electronic devices, etc.).
- When testing students who are allowed certain accommodations, you may need to modify the administration scripts (e.g., change timing references if students have an extended time accommodation). It is especially important that you review the scripts before testing begins to determine the necessary modifications.

# **Receive and Maintain Test Materials**

Your school assessment coordinator will provide you with the materials needed to administer each test session. Secure materials should be delivered or picked up immediately before the beginning of each test session. Verify that you have all necessary materials before testing begins.

#### **Assemble Computer-Based Test Materials**

The following test materials will be provided for students participating in Star assessment administrations on the computer, as applicable:

- Headphones/Earbuds (all students taking Star Math and Star Early Literacy)
- Scratch paper (Star Math only)
- Handheld four-function calculators for students with an accommodation. See page 9 for more information about the calculator accommodations.

Follow the instructions in the appropriate scripts located in the test administration manual on the portal available here: <a href="https://flfast.org/resource-item/en/fast-k-2-renaissance-star-assessments-administration-manual">https://flfast.org/resource-item/en/fast-k-2-renaissance-star-assessments-administration-manual</a>.

#### **Assemble Regular Print Materials**

The following test materials will be provided for students using regular print materials:

- Star Reading Test and Response Books
- Star Math Test and Response Books

For regular print paper-based administrations, follow the instructions in the PBT accommodated script, located on the portal, and read the script **verbatim** to students. Students using regular print materials record their responses directly in the regular print test documents. **School/district personnel must enter student responses into the Renaissance Growth Platform (RGP).** Regular print test documents that are not entered into the RGP will not receive a score.

#### **Assemble Braille Materials**

Your school assessment coordinator will provide the materials needed to administer tests to students using braille materials. Read the following information to ensure that you have all appropriate materials. If you are missing any materials or have questions about their use, contact your school assessment coordinator.

Students using braille materials record their responses on braille paper. A regular print document is also included in each braille test materials kit. School/district personnel must ensure that each student's first and last names, district name, school name, and grade level are included on the front cover of each braille test book and on each braille answer sheet and ensure that the student's name is written on the front of each student's regular print document.

Assemble the following braille test materials:

#### **Test Administrator**

- Braille Scripts
- Braille Notes
- Regular Print Test and Response Books
- Special Document Return Envelopes
- Approved braille manipulatives from FIMC-VI, as needed for Star Math assessments
- Real coins provided by school to students taking the braille versions of Star Math

#### Student

- Braille Test Books
- Braille Paper (for student responses)

#### **Braille Scripts and Braille Notes**

You will use the braille scripts provided with the braille test materials to administer the assessments to students using braille materials. It is important that you review the braille scripts before testing begins. Braille scripts are also available on the portal.

Braille Notes are also included with the braille test materials and provide a page-by-page detailed list of the differences between the braille version and the regular print version of the test documents. It is very important that you read the Braille Notes carefully before administering the test and that you use them, as appropriate, during the test administration.

#### **Braille Materials**

If you have ordered a test that requires a braille manipulative, it will be shipped separately via FedEx by the Florida Instructional Materials Center for the Visually Impaired (FIMC-VI) to the location designated by your district assessment coordinator. A return shipping label will be included so that the manipulative can be shipped back to FIMC-VI once the student is finished with the assessment. For more information regarding braille manipulatives, please see the online document *Directions for Administering Braille Versions of Statewide Assessments with Manipulatives* on the portal.

#### **Prepare Student Braille Documents**

To ensure that each student's test documents are processed correctly, verify that the student name is included on the front cover of his or her braille test book(s). Make sure that the student name, date of birth, district name, school name, grade level, and the tested subject are included on each braille answer sheet.

The student's name must be written on the front of each student's regular print document.

#### **Braille Student Responses**

Students who use braille materials will record their responses on braille paper. School/district personnel may enter student responses into the Renaissance Growth Platform (RGP) or may return test materials to DRC for transcription and entry into the RGP. If the contractor will transcribe the student's responses from the braille paper into the regular print document, school/district personnel must ensure that the student's first and last name, district name, school name, and grade level are included on the front cover of the braille test book and on each braille answer sheet. Ensure that the student's name is written on the regular print document before placing it, along with the braille book and answer sheets, in the student's Special Document Return Envelope.

If a student using braille materials provides verbal or signed responses, you will record the student's responses in the regular print test and response book provided for the student. Include the student's braille test materials and the regular print document containing his or her responses in the student's Special Document Return Envelope(s).

If a student is using multiple learning media (e.g., a student uses braille materials and records some of his or her responses in a large print test and answer book), ensure that **all** of the student's responses are in **one** document type, if possible. Responses recorded into regular print, large print, or one-item-per-page documents should be entered locally into the RGP. If braille transcription is

required, place all TO BE SCORED documents containing the student's responses in the student's Special Document Return Envelope(s).

#### **Assemble Large Print Materials**

Your school assessment coordinator will provide the materials needed to administer tests to students using large print materials. Read the following information to ensure that you have all appropriate materials. If you are missing any materials or have questions about their use, contact your school assessment coordinator.

Students using large print materials record their responses directly in the large print test documents. School/district personnel must enter student responses into the Renaissance Growth Platform (RGP). Large print test documents that are not entered into the RGP will not receive a score.

Assemble the following large print test materials:

#### **Test Administrator**

Paper-Based Accommodated Scripts

#### **Student**

• Large Print Test and Response Books

#### **Large Print Scripts**

You will use the applicable paper-based test administration scripts provided on the portal to administer assessments to students using large print materials.

#### **Prepare Student Large Print FAST Assessments Documents**

Ensure the student name is written on the front cover of the large print test and response book.

#### **Transcribe Large Print FAST Student Responses**

Students using large print materials will record their responses directly in the large print test and response book. School/district personnel **must** enter the student's responses from the large print test and response book into the Renaissance Growth Platform (RGP). It is recommended that one school/district staff member enters the student's responses into the RGP and another staff member reviews the entries to ensure accuracy.

Flexible responding accommodations should be provided as necessary to eligible students using large print materials to ensure that student responses are recorded correctly. If a student using large print materials provides verbal or signed responses, you may record the student's responses directly into the RGP or you may record the student's responses in the large print test and response book and then the responses must be transcribed into the RGP for scoring.

If a student is using multiple learning media (e.g., a student uses braille materials and records his or her responses in a large print test and response book), make sure that **all** of the student's responses are in **one** document type, and then enter the student's responses.

#### Assemble One-Item-Per-Page Materials

Your school assessment coordinator will provide the materials needed to administer tests to students using one-item-per-page materials. Read the following information to ensure that you have all appropriate materials. If you are missing any materials or have questions about their use, contact your school assessment coordinator.

Students using one-item-per-page materials record their responses directly in the one-item-per-page print test documents. School/district personnel must enter student responses into the Renaissance Growth Platform (RGP). One-item-per-page test documents that are not entered into the RGP may not receive a score.

Assemble the following one-item-per-page test materials:

#### **Test Administrator**

Paper-Based Accommodated Scripts

#### Student

• One-Item-Per-Page Test and Response Books

#### **One-Item-Per-Page Script**

You will use the applicable paper-based test administration scripts provided on the portal to administer assessments to students using one-item-per-page materials. **Modifications to the test administration scripts should be made as specified below.** It is important that you review the scripts and modifications before testing begins.

#### **Modification for All Subjects**

- Instruct students to print their name, school name, and district name in the box on the title page of the one-item-per-page test and response book. The box in the upper right corner of the title page must be completed by each student.
- Omit instructions to remove the seal. The one-item-per-page test and response books do not contain seals.
- Refer to or distribute the appropriate page(s) to students as the remaining directions in the scripts are read aloud.

#### Prepare Student One-Item-Per-Page FAST Assessments Documents

Ensure the student name, school name, and district name is written on the front cover of the oneitem-per-page test and response book.

#### **Transcribe One-Item-Per-Page FAST Student Responses**

Students using one-item-per-page materials will record their responses directly in the one-item-per-page test and response book. School/district personnel **must** enter the student's responses from the one-item-per-page test and response book into the Renaissance Growth Platform (RGP). It is recommended that one school/district staff member enters the student's responses into the RGP and another staff member reviews the entries to ensure accuracy.

Flexible responding accommodations should be provided as necessary to eligible students using one-item-per-page materials to ensure that student responses are recorded correctly. If a student using one-item-per-page materials provides verbal or signed responses, you may record the student's responses directly into the RGP or you may record the student's responses in the large print test and response book and then the responses must be transcribed into the RGP for scoring.

If a student is using multiple learning media (e.g., a student uses large print materials and records his or her responses in a one-item-per-page test and response book), make sure that **all** of the student's responses are in **one** document type, and then enter the student's responses.

#### **Return Test Materials**

After testing is complete, return test materials to the school assessment coordinator. Notify the school assessment coordinator immediately if any items are missing.

# **Instructions for Oral Presentation Accommodations**

Assessment	What is available in the platform?	How do we administer accommodations to students who require all items and responses to be read aloud?
Star Early Literacy	The test is designed to read all test items aloud to students.  Answer choices are not read aloud.	Oral presentation of all items and responses is not appropriate for Star Early Literacy as many items are gauging students' pre-reading skills and hearing the responses read aloud may clue students to the correct response. Schools should evaluate the appropriateness of the assessment if students have oral presentation accommodations for all items and responses on assessments. As needed, schools may administer an alternative assessment if the Star Early Literacy assessment is not appropriate (See Appendix A).
Star Reading	No allowable audio support/read-aloud option is available for this assessment in the platform.	Oral presentation accommodations for Star Reading must be administered by a human reader. See section below for allowable content that may be read aloud on Star Reading.
Star Math	Audio support available in the platform. (The platform will read portions of some items if they have difficult words [see page 29].)	<ul> <li>A screen reader accommodation is available in the platform if the student's device has JAWS or other screen reading software installed. The screen reader will read everything on the screen, including all items and responses.</li> <li>A human reader may be provided to read the items and responses to students, and to describe graphics, as appropriate.</li> </ul>

Use the instructions and examples below and on the following pages when providing oral presentation of an assessment to eligible students who have the accommodation documented in an IEP or Section 504 Plan. Any portions of tests that may be read aloud may also be signed for students who require use of sign language.

For students with an oral presentation accommodation taking Star Math, all directions, passages, test questions, and answer choices may be read aloud. Charts, tables, illustrations, and graphs may also be read aloud to students with the oral presentation accommodation. The test administrator or proctor may describe the charts, tables, illustrations, graphs, etc., in a manner similar to that which the student would normally encounter in the classroom, but the test administrator or proctor must exercise care not to use inflection that might lead a student to the correct/incorrect response.

Passages in Star Reading tests may **not** be read aloud to students, with the exception of students who have been approved for a unique accommodation. For a student to qualify for the unique accommodation that allows auditory presentation of Star Reading Passages, the student must be severely visually disabled **and** without tactile or manual abilities; the student may also qualify if he or she is newly blind and has not yet learned braille or the student's disability severely limits his or her ability to learn braille. These unique accommodations must be submitted every calendar year by the district assessment coordinator to FDOE for approval. The unique accommodation that allows auditory presentation of reading passages for students with a documented deficit in decoding is not available for Star Early Literacy or Star Reading.

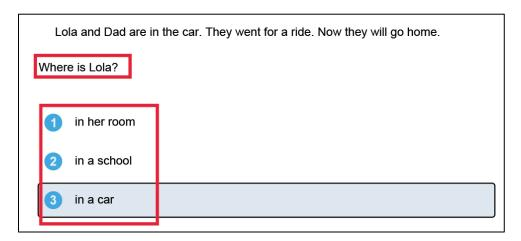
**Note:** Students identified as English Language Learners (ELLs) or recently exited ELLs may receive assistance in their heritage language only for any portions of the tests that may be read aloud or signed for students with disabilities. This is not to be used as oral presentation.

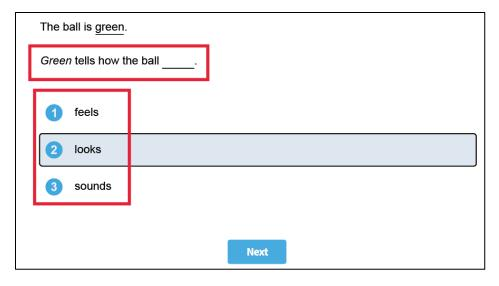
Please note the following for Star Reading assessments.

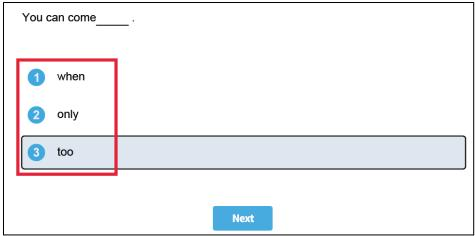
- 1. Directions, test questions, and answer choices may be read aloud.
- 2. Passages may **not** be read aloud, with the exception of students who have been approved for a unique accommodation (see above).

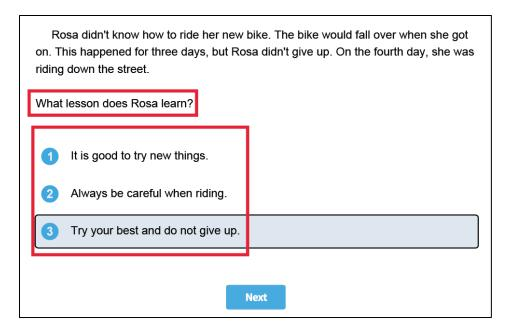
## **Star Reading Examples**

In the following examples, the text in the red boxes may be read aloud for students with an oral presentation accommodation on their IEPs/504 Plans:







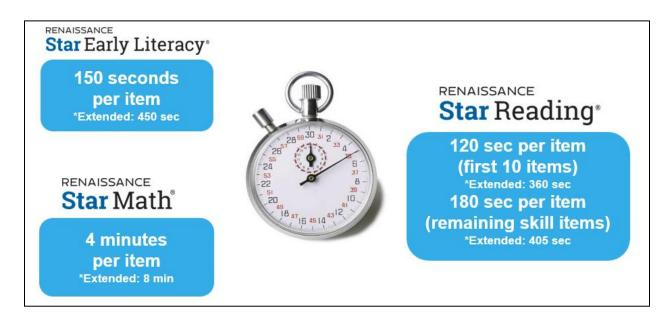


## **Star Math Guidance**

For students with an oral presentation accommodation taking Star Math, all directions, items, and responses may be read aloud and charts, tables, and graphs may be described to the students in a manner similar to that which the student would normally encounter in the classroom. If a student does not normally need charts, tables, and graphs described to them in the classroom, it would not be appropriate to describe them on the statewide assessments. Care should be taken to ensure that oral presentation of the item or graphics do not clue student to the correct response.

# Standard, Extended, and Unlimited Time Settings

For students who need more than the Extended Time limits or who need extended time that falls between the Standard and Extended Time Limits, or have other accommodations, including ELL accommodations, that may require assistance from the test administrator, the Unlimited Time accommodation can be set, and the TA will need to keep track of how much time the student is allowed per test. Extended time may be enabled for students who have an IEP or Section 504 Plan that calls for extended time.



Item Time Limits						
Standard Time Limit Per Item  Extended Time Limit Per Item		Unlimited Time Limit Per Item				
Star Early Literacy	150 seconds (2.5 mins.)	450 seconds (7.5 mins.)	N/A			
	Items 1–10:	Items 1–10:				
Ston Dooding	120 seconds (2 mins.)	360 seconds (6 mins.)	000 seconds (15 mins.)			
Star Reading	Items 11–34:	Items 11–34:	900 seconds (15 mins.)			
	180 seconds (3 mins.)	405 seconds (6.75 mins.)				
Star Math	240 seconds (4 mins.)	480 seconds (8 mins.)	900 seconds (15 mins.)			

# Star Math Audio Support

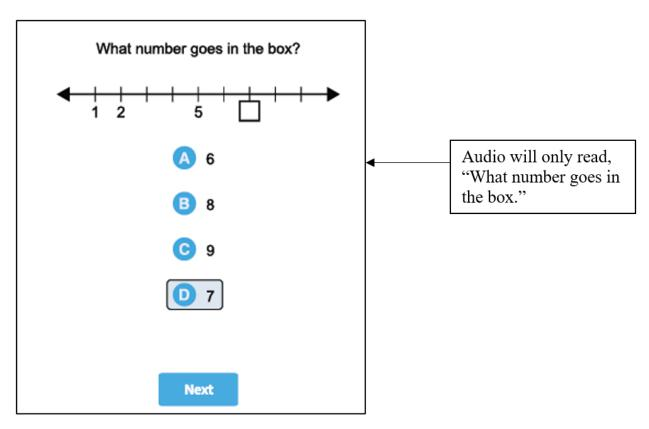
The purpose of this section is to give examples of the Audio On for Star Math that is allowed for all students. The Star Math Audio Support preference is set for all students through CDI. More information about how to set Star Math Audio Support for students who are manually rostered is available here: <a href="https://help2.renaissance.com/prefs/21020">https://help2.renaissance.com/prefs/21020</a>.

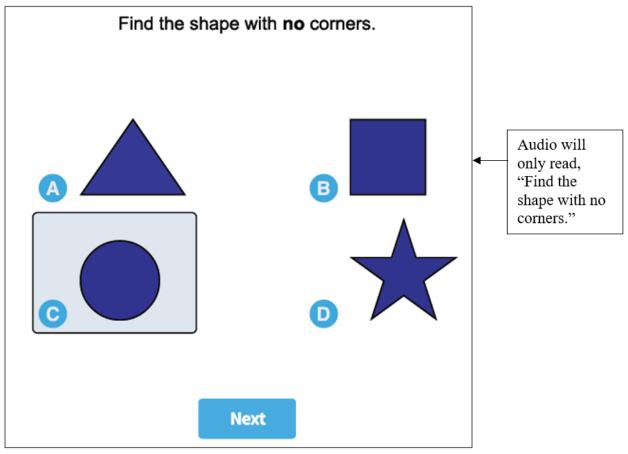
For students who have oral presentation on their IEPs or 504 Plans, test administrators may read items in a manner similar to how they receive oral presentation in the classroom. Oral presentation accommodations must be provided by a human reader unless the student has a screen reader software like JAWS. The Star Math Audio Support is not oral presentation; this setting and the Audio & Auto-Play setting (set when students have other accommodations assigned in the platform) will only read certain content.

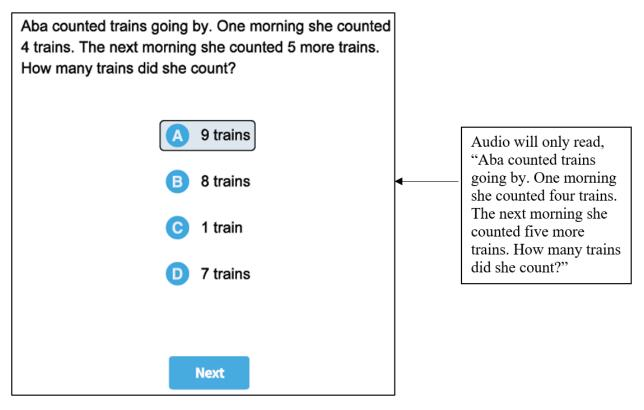
The following are examples of the types of audio support provided when the Star Math Audio preference or the Accommodations – Audio is set:

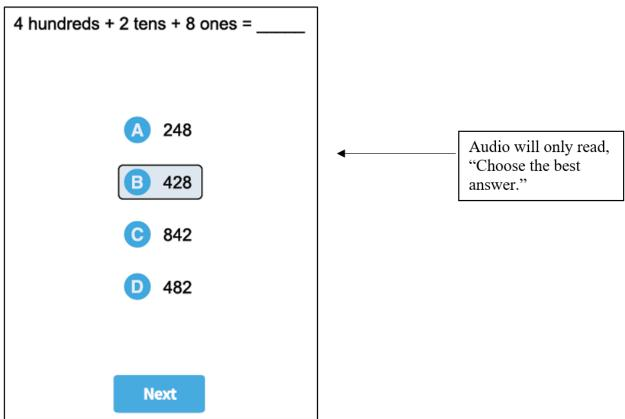
- Audio support is available for items in which the question (or stem) involves reading or for items with difficult words. If a stem is a simple question, for example, 2 + 7 =, the audio will not read the item, but will instead state, "Choose the best answer."
- Labels and information in tables and graphics will not be read aloud. Text above or below a graphic or math expression that is part of the stem will have audio.
- Answer choices will be read if they contain text that would pose significant difficulty for struggling readers.
- For items that require labeling an object, the stem may not be read aloud. That is because in some cases, use of the correct name gives students hearing the audio an advantage. For example, if a stem asks, "A (image of a dime) is the same as \_\_\_\_?," the audio support would simply be, "Choose the best answer."

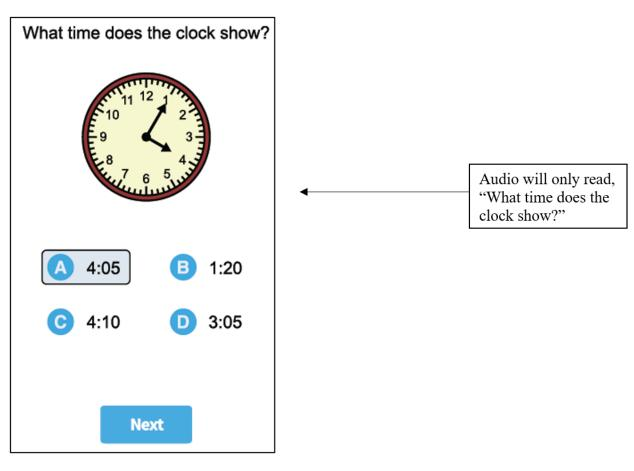
Additional examples of the audio support available in the platform are on the following pages.

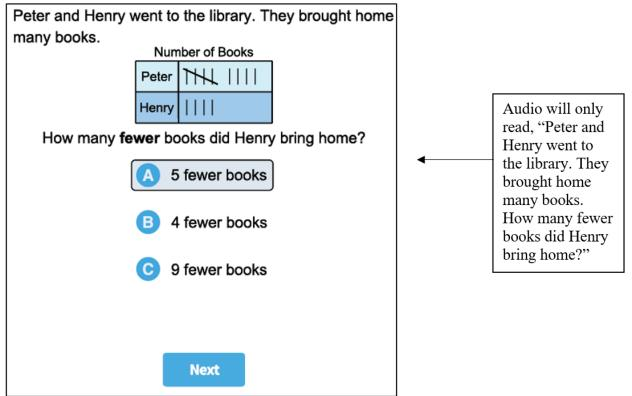












# Test Administrator Guidelines for Paper-Based Star Math Audio Support

The purpose of this section is to provide guidance to test administrators regarding what text will be read aloud to all students using a paper-based version of the Star Math assessment.

- If an audio icon is to the right of an item, the test administrator may read the item stem.
  - Numbers and math expressions are only read when they are embedded within sentences. A colon marks the end of a complete sentence, so an expression following a colon is not read.
  - If an item has text both above and below a graphic or math expression, the text above the graphic or math expression should be read, followed by a pause, then the text below the graphic or math expression should be read. The graphic cannot be described by the test administrator unless the student has an accommodation for oral presentation.
- When there is an audio indicator to the right of the item answer options, the test administrator may read the answer options. Unless indicated, the test administrator may not read the answer options.
- When there is no audio indicator on the item, the test administrator may only say, "Choose the best answer."
- The test administrator may repeat the reading of the indicated elements as many times as the student requests.
- If the student has an oral presentation accommodation, the test administrator may read items and responses according to their accommodation. See pages 24–27 for additional details.

# Appendix A. FAST K-2 Alternatives for Students

# FAST K-2 Alternatives for Students Who Are Deaf or Hard of Hearing

Beginning in the 2024–2025 school year, students who are deaf or hard of hearing (DHH) are eligible for FAST K–2 paper-based accommodations. Student responses for FAST K–2 paper-based accommodations must be entered in the Star Record Book in the Renaissance Growth Platform after the student completes testing. Please see the instructions in the <u>K–2 FAST Paper-Based Star Assessments User Guide</u> for entering student responses.

The Florida Department of Education (FDOE) has also approved the use of the following alternative instruments that are available for local use in progress monitoring students who are DHH and not able to access the Star Early Literacy or Star Reading assessments. Progress monitoring of the Benchmarks for Excellent Student Thinking (B.E.S.T.) Standards can be administered with several accommodations that do not affect the validity of the student's scores. Many of these accommodations are built into the programs and the computer's operating system and are, therefore, available to all students who take the assessments.

A single assessment may not adequately or comparably assess a student who is deaf/hard of hearing. When choosing alternative progress monitoring assessments, a district may need to consider using multiple assessments to monitor equivalent skills. Students may require accommodations to access replacement assessment(s). The following chart is not an exhaustive list. The unique needs of the individual student must be considered when selecting assessments from this list or any other list. Accessible assessment options, including universal assessment features, must be considered by the Individual Education Plan (IEP) team and clearly outlined on the IEP.

Assessment Tools	Age/ Grade Range	Phonics and/or Fingerspelling	Source	Star Early Literacy/ Star Reading	Evidence-Based Program for DHH
Acadience Reading (previously DIBELS Next)	K-8	Phonics	Acadience Learning	X	
Avenue PM	K-6		OSEP: IDEAs that Work	X	X
Bader Reading & Language Inventory (Reading, Language Arithmetic, and Transition)	PK-12	Phonics	Pearson	Х	
Basic Reading Inventory 12th Edition	K-12	Phonics	Kendall Hunt Publishing	X	
Developmental Reading Assessment	K-8		Pearson	X	

Assessment Tools	Age/ Grade Range	Phonics and/or Fingerspelling	Source	Star Early Literacy/ Star Reading	Evidence-Based Program for DHH
Diagnostic Assessments of Reading	K-12	Phonics	PRO-ED Inc	X	
DIBELS	K-8	Phonics	University of Oregon	X	
Easy CBM	K-8	Phonics	University of Oregon	X	
Fairview Learning Reading Level Assessment	K-12	Phonics and Fingerspelling	Fairview Learning	X	X
Fingerspelling Our Way to Reading – assesses phonics components through fingerspelling	K-2	Fingerspelling	Center for Literacy and Deafness	X	X
Great Leaps (reading, language, and math)	PK-12		Great Leaps	X	
IXL (language arts, math, & science)	PK-12	Phonics	IXL Learning	X	
Measure of Academic Progress	K-12	Phonics	NWEA	X	
Signed Reading Fluency	K-12		Huston and Easterbrooks	X	

**Note:** Accommodations provided for progress monitoring should not affect the test validity. Students who are deaf/hard of hearing may require ASL/oral interpretation, visual access to spoken language, and visual cues for phonics (e.g., Visual Phonics) or captions, or a combination of multiple accommodations.

# FAST K-2 Alternatives for Students with a Visual Impairment

The Florida Department of Education has approved the use of the following alternative instruments that are available for local use in evaluating students who are not able to access the Star Early Literacy assessment.

Assessment Tools	Age/ Grade Range	Large Print	Tactile/Braille	Math Code(s)	Source	Star Early Literacy
Acadience Reading* (previously DIBELS)	K-8	X	X		Voyager Sopris Learning	X
Acadience Math*	K-6	X			Voyager Sopris Learning	X
Boehm** – relational concepts and learning readiness	PreK	X	X		АРН	X
Boehm** – relational concepts and learning readiness	K-2	X	X		АРН	X
Brigance** – early childhood screeners	K-9		X		APH	X
Hawaii Early Learning Profile (HELP) – curriculum-based assessment includes cognitive, language, gross motor, fine motor, and self-help	3–6 years	N/A	N/A	N/A	VORT Corporation	X
Independent Reading Level Assessment* (IRLA)	K-12				American Reading Company	X
Jerry Johns Basic Reading Inventory**	K-12				FIMC-VI	X
KeyMath 3**	PreK–9	X	X	UEB with Nemeth	APH	X
Measure of Academic Progress (MAP) Growth*	PreK-5				NWEA	X
The Oregon Project for Preschool Children who are Blind or Visually Impaired** – developmental checklist includes cognitive, language, compensatory, vision, selfhelp, fine motor, and gross motor	Birth–6 years	N/A	N/A	N/A	FIMC-VI	Х

Assessment Tools	Age/ Grade Range	Large Print	Tactile/Braille	Math Code(s)	Source	Star Early Literacy
WRAT5** – measures fundamental reading, math, spelling, and comprehension skills	K-12	X		UEB Math/Science UEB with Nemeth		X

<sup>\*</sup> License or account may already be in use within the district.

**Note:** Progress Monitoring of the B.E.S.T. Standards can be administered with several accommodations that do not affect the validity of the student's scores. Many of these accommodations are built into the programs and the computer's operating system and are, therefore, available to all students who take the assessments.

<sup>\*\*</sup> No cost; contact FIMC-VI for more information.

# Appendix B. Change Log

Location	Change	Date
Student Eligibility for Paper-Based Accommodations	Added information about D/HH students' eligibility for paper-based accommodations.	11/4/2024
Accommodation for Students with Disabilities	Addition to flexible presentation (line reader tool) and additional guidance for test administrator/proctor regarding flexible responding.	1/31/2025
Accommodations for English Language Learners (ELLs) and Recently Exited ELLs	Clarification for assistance in heritage language.	1/31/2025
Practice Test Items for Star Tests	Clarified that students will take practice items before each FAST assessment.	1/31/2025

#### **Copyright Statement for This Office of Assessment Publication**

Authorization for reproduction of this document is hereby granted to persons acting in an official capacity within the Uniform System of Public K–12 Schools as defined in Section 1000.01(4), Florida Statutes.

The copyright notice at the bottom of this page must be included in all copies.

All trademarks and trade names found in this publication are the property of their respective owners and are not associated with the publishers of this publication.

This publication is provided by the Florida Department of Education to Florida public schools free of charge and is not intended for resale.

Permission is **not** granted for distribution or reproduction outside of the Uniform System of Public K–12 Schools or for commercial distribution of the copyrighted materials without written authorization from the Florida Department of Education. Questions regarding use of these copyrighted materials should be sent by email to **Assessment@fldoe.org** or by postal mail to the following address:

The Administrator
Office of Assessment
Florida Department of Education
325 West Gaines Street
Tallahassee, Florida 32399–0400

Copyright © 2025 State of Florida Department of State